

2.23

# 35SD10-28 TYPE Solenoid Directional Valve

Rated pressure (bar / psi) 240 / 35 Peak flow (L/min / gpm) 75.7 / 2

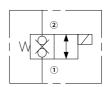
#### **Features**

- · Continuous-duty rated coil
- · Efficient wet-armature construction
- · Cartridges are voltage interchangeable
- · Optional waterproof E-Coils rated up to IP69K
- ·Industry common cavity
- · Hardened parts for long life and low leakage

#### **Contents**

Description	02
Operation	02
Ordering code	02
Materials	02
Technical data	03
Performance	03
Dimensions	04

## Symbol

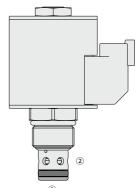


## Description

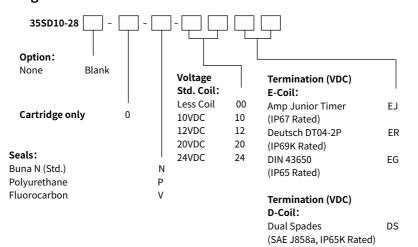
A solenoid-operated, 2-way, normally closed, internally piloted, poppet-type, bi-directional blocking, screw-in hydraulic cartridge valve, designed for low leakage in load-holding applications.

### Operation

When de-energized, the valve blocks flow in both directions. When energized, the valve's poppet opens on its seat, allowing flow from ② to ① or ① to ②.



## **Ordering Code**



#### **Materials**

#### Cartridge:

Weight: 0.16 kg; Steel with hardened work surfaces. Zinc-plated exposed surfaces; Buna N (Std.) seal.

#### **Standard Ported Body:**

Anodized high-strength aluminum alloy, rated to 240 bar; Ductile iron and steel bodies available; Dimensions may differ, consult factory.

Standard Coil: Consult factory.

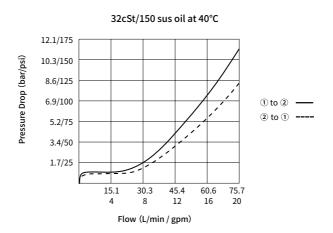
#### E-Coil:

Weight: 0.41 kg; Perfect wound, fully encapsulated with rugged external metal shell; Rated up to IP69K with Deutsch sockets.

## **Technical Data**

Rated pressure		240 bar (3500 psi)
Peak flow		75.7 L/min (20 gpm)
Internal leakage		≤ 0.25 mL/min (5 drops /min ) @240 bar
Coil duty rating		Continuous from 85% to 115% of nominal voltage
Initial coil current draw at 20°C	E-Coil	1.7 A at 12VDC; 0.85 A at 24VDC
	D-Coil	1.67 A at 12VDC; 0.83 A at 24VDC
Minimum pull-in voltage		85% of nominal at 240 bar
Cavity		VC10-2 (See technical reference)
Fluid		Mineral-based or synthetics with lubricating properties
Viscosity range		7.4 to 420 mm <sup>2</sup> /s
Temperature range		-40 to 100 °C (Buna N seals)
		-54 to 107 °C (Polyurethane seals)
		-26 to 204 °C (Fluorocarbon seals)
Degree of fluid contamination		The minimum pollution level is ISO4406 level 18/16/13, and level 15/13/11 is recommended to prolong the service life

## Performance (Cartridge Only)



## **Dimensions**

(Dimensions in mm)

