

2.14

30SD08-47C TYPE Solenoid Directional Valve

Rated pressure (bar / psi) 207 / 300 Peak flow (L/min / gpm) 11.4 / 3

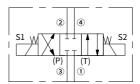
Features

- · Continuous-duty rated coil
- · Efficient wet-armature construction
- · Cartridges are voltage interchangeable
- · Optional waterproof E-Coils rated up to IP69K
- · Hardened parts for long life

Contents

Description	02
Operation	02
Ordering code	02
Materials	02
Technical data	03
Performance	03
Dimensions	04

Symbol



Description

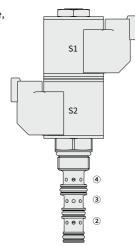
A solenoid-operated, 4-way, 3-position, direct-acting, spool-type, closed center, screw-in hydraulic cartridge valve.

Operation

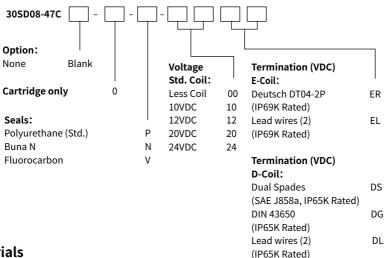
When de-energized, the valve blocks flow to all ports. When coil #1(S1) is energized, flow is allowed from ③ to ④, and from ② to ①. When coil #2(S2) is energized, flow is allowed from ③ to ②, and from ④ to ①.

In circuits where work port flows are unequal due to cylinder ratios, the higher return flow should be directed to port @.

While ① may be fully pressurized, it is not intended for use as the valve's inlet.



Ordering Code



Materials

Cartridge:

Weight: 0.14 kg; Steel with hardened work surfaces. Zinc-plated exposed surfaces; Polyurethane (Std.) seal.

Standard Ported Body:

Anodized high-strength aluminum alloy, rated to 240 bar; Ductile iron and steel bodies available; Dimensions may differ, consult factory.

Standard Coil: Consult factory.

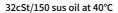
E-Coil:

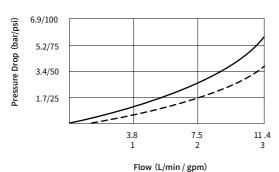
Weight: 0.14 kg; Perfect wound, fully encapsulated with rugged external metal shell; Rated up to IP69K with Deutsch sockets.

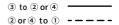
Technical Data

Rated pressure		207 bar (3000 psi)	
Peak flow		11.4 L/min (3 gpm)	
Internal leakage		≤ 164 mL/min@207 bar	
Coil duty rating		Continuous from 85% to 115% of nominal voltage	
Initial coil current draw at 20°C	E-Coil	1.4 A at 12VDC; 0.7 A at 24VDC	
	D-Coil	1.2 A at 12VDC; 0.6 A at 24VDC	
Minimum pull-in voltage		85% of nominal at 207 bar	
Cavity		VC08-4 (See technical reference)	
Fluid		Mineral-based or synthetics with lubricating properties	
Viscosity range		7.4 to 420 mm ² /s	
Temperature range		-54 to 107 °C (Polyurethane seals)	
		-40 to 100 °C (Buna N seals)	
		-26 to 204 °C (Fluorocarbon seals)	
Degree of fluid contamination		The minimum pollution level is ISO4406 level 20/18/14, and level 17/15/13 is recommended to prolong the service life	

Performance (Cartridge Only)







Dimensions

(Dimensions in mm)

