

8.4

Pressure gauge isolator valve

Type AF 6...L3X

Size 6 up to 315 bar



ContentsFunction and configuration

Function and configuration 02 Installation examples 02 Ordering code 03 Technical data 03 Unit dimensions 04

Features

- 3-way spool valve
- For sub-plate mounting
- For threaded connections
- Push button operated

Function and configuration

Pressure gauge isolator valves type AF 6 are 3-way spool valves for manual operation.

They serve to monitor the prevailing operating pressure.

The valves basically consist of housing (1), spool (2), compress spring (3), push button (4).

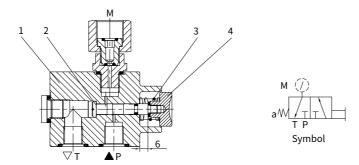
It has two switched positions as well as spring return to the initial position.

In the initial position, flow from P to the pressure gauge via the spool (2) is blocked and the pressure gauge is connected with channel T.

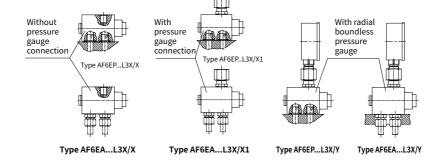
When the button (4) is pushed, the spool (2), is moved into the switched position, giving free flow from P to the pressure gauge and the connection to T is blocked. After operation, the spool (2) is pushed back into the initial position by the compress spring (3) and thereby unloads the pressure gauge.

The valve is available for sub-plate mounting or threaded connections.

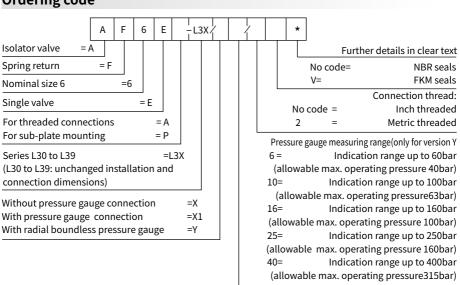
The pressure gauge can be directly screwed in to the valve housing or fitted separately (see installation examples).



Installation examples

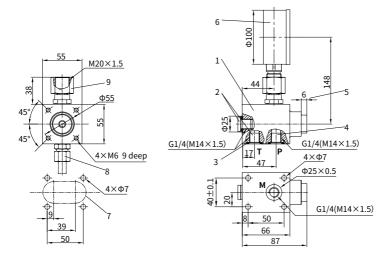






Technical data

Fluid		Mineral oil, Phosphate ester
Fluid temperature range	°C	-30 to +80 (NBR seal)
		-20 to +80 (FKM seal)
Viscosity range	mm²/s	2.8 to 380
Degree of contamination		Maximum permissible degree of fluid contamination:
Degree of Contamination		Class 9. NAS 1638 or 20/18/15, ISO4406
Max.operating pressure	bar	315
Indicatingrange of pressure gauge	bar	60, 100, 160, 250, 400
		the indicating range should be approx. 30 %
		above the max.operating pressure
Weight	kg	1.4



- 1 Pressure gauge isolator valve
- 2 Tank port, optional
- 3 O-ring 20×2.65 (for plate-type connection)
- 4 Pressure port (pump)
- 5 Push button, stroke 6 mm
- 6 Pressure gauge diameter 100mm
- 7 Panel cut-out
- 8 Connectors(out of the supplying scop)
- 9 Pressure connections

