

2.36

35SD10-58C TYPE Solenoid Directional Valve

Rated pressure (bar / psi) 240 /

Peak flow (L/min / gpm) 30.3 / 8 (See performance chart

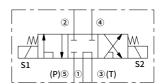
Features

- · Continuous-duty rated coil
- · Efficient wet-armature construction
- · Cartridges are voltage interchangeable
- · Optional waterproof E-Coils rated up to IP69K
- · Industry common cavity
- · Hardened parts for long life and low leakage

Contents

Description	02
Operation	02
Ordering code	02
Materials	02
Technical data	03
Performance	03
Dimensions	04

Symbol



Description

A solenoid-operated, 5-way, 3-position, direct acting, screw-in hydraulic cartridge valve with integral load-sense port.

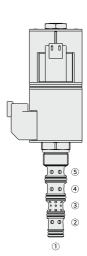
Operation

When de-energized, the valve blocks flow between all work ports and load sense at port 3 is vented to 3.

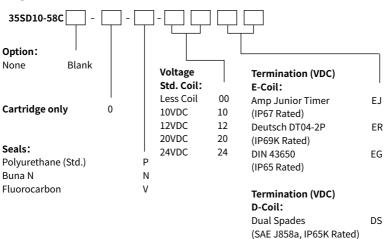
When coil 1(S1) is energized, flow is allowed from 5 to 2 and from 4 to 3 .

When coil 2(S2) is energized, flow is allowed from s to 4 and from 2 to 3 .

Load sense at port $\ensuremath{ \textcircled{\scriptsize 1}}$ is connected to port $\ensuremath{ \textcircled{\scriptsize 5}}$ when spool is in the shifted positions.



Ordering Code



Materials

Cartridge:

Weight: 0.3 kg; Steel with hardened work surfaces. Zinc-plated exposed surfaces; Polyurethane (Std.) seal.

Standard Ported Body:

Anodized high-strength aluminum alloy, rated to 240 bar; Ductile iron and steel bodies available; Dimensions may differ, consult factory.

Standard Coil: Consult factory.

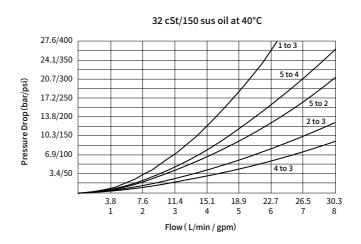
E-Coil:

Weight: 0.41 kg; Perfect wound, fully encapsulated with rugged external metal shell; Rated up to IP69K with Deutsch sockets.

Technical Data

Rated pressure		240 bar (3500 psi)	
Peak flow		30.3 L/min (8 gpm)	
Internal leakage		≤ 164 mL/min (10 cu. in./min) @207 bar	
Coil duty rating		Continuous from 85% to 115% of nominal voltage	
Initial coil current draw at 20°C	E-Coil	1.7 A at 12VDC; 0.85 A at 24VDC	
	D-Coil	1.67 A at 12VDC; 0.83 A at 24VDC	
Minimum pull-in voltage		85% of nominal at 207 bar	
Cavity		VC10-5 (See technical reference)	
Fluid		Mineral-based or synthetics with lubricating properties	
Viscosity range		7.4 to 420 mm ² /s	
Temperature range		-54 to 107 °C (Polyurethane seals)	
		-40 to 100 °C (Buna N seals)	
		-26 to 204 °C (Fluorocarbon seals)	
Degree of fluid contamination		The minimum pollution level is ISO4406 level 18/16/13, and level 15/13/11 is recommended to prolong the service life	

Performance (Cartridge Only)



Dimensions

